Project:\_\_\_\_\_\_ | Item No.\_\_\_\_\_\_ Quantity\_\_\_\_\_



# STERO ER-64 RACK CONVEYOR SERIES









The **STERO ER-64** provides recirculating, heated wash and rinse tanks followed by a fresh water rinse creating a high volume, low water consuming washer in a 64" footprint.

The full rack width washing pattern with our 225 gallons per minute pump powers this dishwashing workhorse. Rinsing and sanitizing is controlled by STERO's exclusive rack activated final rinse which guarantees accurate, trouble-free cleaning.

Easy to operate, accessibility to components for maintenance and a basic design that produces clean dishes... that is the **STERO ER-64** conveyor.

### **STANDARD FEATURES**

- 270 racks per hour
- Rinse 2.02 gpm /.49 gallons per rack
- Automatic fill maintains proper tank levels
- Automatic start, rack activated switch starts conveyor and pumps
- Automatic shut down stops operation during idle periods
- 2 HP wash and rinse motor each recirculating 225 gpm
- Single point drain connection
- 2 large inspection doors
- Center-fed wash and rinse manifolds
- Stainless steel front enclosure panel protects motors and controls from moisture
- Door safety switches prevents operation if door is open
- Stainless steel drain valves and poppets, foot activated
- Kit 55, included prv, shock arrestor and pressure gauge in final rinse line
- Bell-type stainless steel skimmer acts as overflow and removes fats and oils from the wash tank

### **OPTIONS & ACCESSORIES**

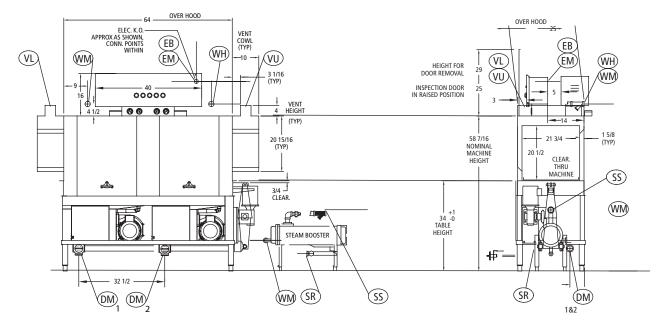
- O Right to Left / Left to Right Operation
- Vent Cowls
- O Stainless 15/30 KW Booster Heater
- Steam Booster
- Circuit Breakers
- Optional Cabinet-Style Doors
- O Table Limit Switch
- Correctional Package
- Voltage
   208V 220V 480V 60cy 3ph
- International options available, consult factory

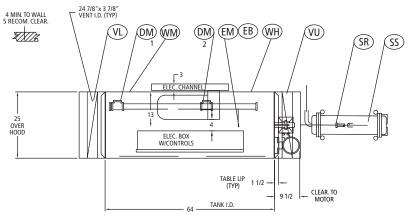
ST50411 (01/19) Page 1 of 4

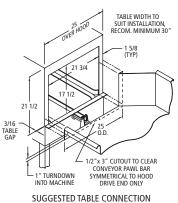
# **STERO ER-64**

## **RACK CONVEYOR SERIES**









NOTE: RIGHT HAND-AS SHOWN LEFT HAND-OPPOSITE AS SHOWN

**ER-64 L-R** 

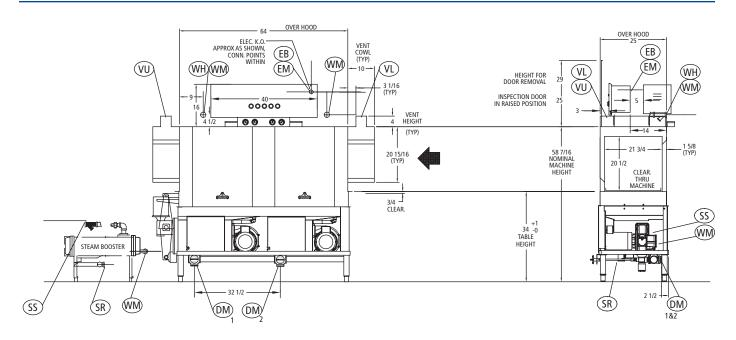
		LECTRIC TANK HEAT		
	PTS.	SIZE	DESCRIPTION	
	DM	2" NPT (F)	DRAIN, MACHINE WASTE: LEAVE UNUSED PORTS PLUGGED	
	WC	3/4" NPT (F)	WATER SUPPLY: COLD AS AVAILABLE	
	WM	3/4" NPT (F)	WATER SUPPLY: 140° MIN. TANK FILL	
	WH	3/4" NPT (F)	WATER SUPPLY: 121 GALS./HR. @ 20 PSI WITHOUT BOOSTER 180°F. MIN WITH 15KW BOOSTER 140°F. MIN WITH 30KW BOOSTER 110°F. MIN	
	EM	ELECTRICAL REQ.	1. WASH PUMP MOTOR2 HP 2. RINSE PUMP MOTOR2 HP 3. CONVEYOR MOTOR1/4 HP 4. WASH TANK HEAT15 KW 5. RINSE TANK HEAT15 KW	
EB   ELECTRICAL   ONE (1) FEEDER SIZED FOR: 30KW BOOSTER		ONE (1) FEEDER SIZED FOR: 30KW BOOSTER		
	VL	NOTED	VENT, LOAD END: RECOM. MIN. DRAW = 200 CFM VENT, UNLOAD END: RECOM. MIN. DRAW = 400 CFM	
	VU	NOTED		

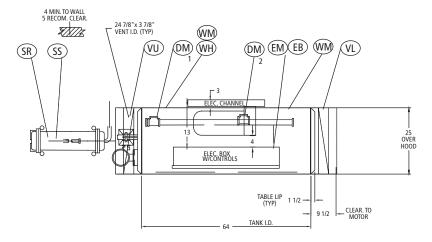
STEAM TANK HEAT						
PTS. SIZE		DESCRIPTION				
DM	2" NPT (F)	DRAIN, MACHINE WASTE: LEAVE UNUSED PORTS PLUGGED				
WC	3/4" NPT (F)	WATER SUPPLY: COLD AS AVAILABLE				
WM	3/4" NPT (F)	WATER SUPPLY: 140° MIN. TANK FILL				
WH	3/4" NPT (F)	WATER SUPPLY: 121 GALS./HR. @ 20 PSI WITHOUT BOOSTER 180°F. MIN WITH SWB150 BOOSTER 120°F. MIN				
SS	1" NPT (F)	STEAM SUPPLY: 15-40 PSI CONSUMPTION @ 20 PSI COMBINED TANK HEAT: 140 LBS./HR.				
SR	3/4" NPT (F)	STEAM RETURN:				
EM	ELECTRICAL REQ.	ONE FEEDER SIZED FOR:  1. WASH PUMP MOTOR				
VL	NOTED	VENT, LOAD END: RECOM. MIN. DRAW = 200 CFM				
VU	NOTED	VENT, UNLOAD END: RECOM. MIN. DRAW = 400 CFM				

Page 2 of 4 ST50411 (01/19)



# STERO ER-64 RACK CONVEYOR SERIES





**ER-64 R-L** 

ER-64 WITHOUT BOOSTER				
VOLTAGE	RATED AMPS	MAX PROTECTIVE DEVICE		
<b>ELECTRIC TANK HEAT, TOTAL LOAD</b>				
208/60/3	98.3	115		
240/60/3	97.7	115		
480/60/3	43.5	55		
STEAM TA	STEAM TANK HEAT, TOTAL LOAD			
208/60/3	14.3	30		
240/60/3	13.7	30		
480/60/3	7.5	20		

ADDITIONAL CIRCUIT FOR OPTIONAL BOOSTER				
ELECTRIC BOOSTER HEAT 15 KW				
VOLTAGE	RATED AMPS	MAX PROTECTIVE DEVICE		
208/60/3	45.0	60		
240/60/3	40.1	50		
480/60/3	20.0	25		

ADDITIONAL CIRCUIT FOR OPTIONAL BOOSTER ELECTRIC BOOSTER HEAT 30 KW				
208/60/3	84.0	90		
240/60/3	80.1	90		
480/60/3	40.0	50		

ST50411 (01/19) Page 3 of 4

# STERO ER-64 RACK CONVEYOR SERIES



### STANDARD FEATURES

**Design:** Two tank 20" Rack Conveyor, 64" in length with a power wash, power rinse and a sanitizing final rinse. Flexible strip curtains at each end separate the washing, rinsing and final rinse. Two large inspection doors allow easy access to interior of machine. All components are easily accessible for cleaning and maintenance.

**Construction:** Tank and hood are formed from 300 series No. 4 mill finish stainless steel, fully welded with a minimum of bolt together construction. Frame is heavyduty stainless steel flat stock construction conforming to National Sanitation Foundation (NSF) Standard No. 3. The machine is supported by enclosed stainless steel feet. All internal piping, fittings, risers and manifolds are stainless steel.

**Power Wash:** STERO's unique stainless steel manifolds are center-fed, fitted with stricture free jets with directional vanes and can be easily removed without tools. Center fed manifolds distribute an even flow of wash water over the entire perimeter of the rack, ensuring consistent results. The ER-64 distributes 225 GPM of detergent water pumped over the ware by a 2 HP motor and pump assembly.

**Power Rinse:** Center-fed manifolds fitted with stricture free jets with directional vanes and can be easily removed without tools. An even distribution of rinse water fully covers the rack, ensuring consistent results. The ER-64 distributes 225 gpm of rinse water pumped over the ware by a 2 HP motor and pump assembly.

**Final Rinse:** Stainless rinse arms mounted above and below are fitted with directional fanjets, which create a full coverage spray pattern for maximum rinsing and sanitation. The rack activates STERO's final rinse switch and hot water solenoid valve with stainless steel seat. A vacuum breaker mounted downstream from the solenoid and 6" above the upper rinse complete STERO's rinse system.

**Conveyor:** A center-drive stainless steel pawl bar with stainless steel pawls conveys the racks through the spray pattern and out onto the clean dish table. The conveyor is powered by an integral ½ HP motor and speed reducing drive which has a built-in release to prevent damage to racks or machine in the event of a rack jam. The racks ride on 12 gauge stainless steel tracks.

**Standard Electrical Features:** All motors on STERO conveyor machines are factory wired in waterproof conduit and fittings to a common connection point. The motors are protected by thermal-overloads with manual reset buttons. The magnetic motor starters, start-stop switches, and electric tank heating element contactors (when specified) are mounted in a stainless steel control box for one point connection.

**Optional Integrated Stainless Steel Booster Heater:** 30KW booster that is field convertible to 15KW is integrated onto the STERO ER-64 saving on installation and floor space.

**Door Safety Switch:** Prevents the machine from operating if the door is open. The machine will automatically shut-off if the door is opened while the washer is running.

Thermometers: One each for wash, rinse, and final rinse.

**Pumps & Motors:** 2 HP, 1750 rpm, 225 GPM, heavy duty with sealed bearings and overload protection. The pumps have easily removable inspection plates—front and end—and are self draining. Stainless steel perforated strainer pans cover the tank.

### TANK HEATING OPTIONS

**Electric:** Stainless steel elements totaling 30 KW are mounted in the power wash (15KW) and power rinse (15KW) tanks. The units are thermostatically controlled and have STERO's low water protection system. The elements, thermostat, LWP and contactor are all inter-wired to the control panel.

**Steam Injectors:** Two stainless steel injectors with silencers are mounted in the tank. A thermostat controls a special solenoid valve, and maintains the correct temperature.

**Steam Coils:** STERO designed and built stainless steel steam coils are mounted in the tank. Steam coils allow condensed steam to be returned to the steam generator, a decided advantage when there is a question of steam purity. A thermostat controls a special steam solenoid valve and maintains the correct temperature. A steam trap is mounted on the steam return line.

In line with its policy to continually improve its products, Stero reserves the right to change materials and specifications without notice.