Project:\_\_\_\_\_\_ Quantity\_\_\_\_\_



## STERO ER-94S/SC RACK CONVEYOR SERIES









The **STERO ER-94S** provides high capacity warewashing, utilizing a powerful 30" scrapper, recirculating heated wash and rinse tanks followed by a fresh water rinse creating a high volume, low water consuming washer in a 94" footprint. The scrapper tank does the work of a manual pre-rinsing operation, but does it faster and better with 185 gpm of re-circulated water, stripping food soil from above and below the ware. Stripping food soil prior to washing increases labor and detergent savings. Food soil is transferred to the outboard scrap catchment automatically by the rinse water feed-back system keeping the scrapper tank water clean.

The full rack width washing pattern with our 225 gallons per minute pump powers this dishwashing workhorse. Rinsing and sanitizing is controlled by STERO's rack activated final rinse which guarantees accurate, trouble free cleaning.

#### **STANDARD FEATURES**

- 270 racks per hour
- Rinse 2.01 gpm /.49 gallons per rack
- Automatic fill maintains proper tank levels
- Automatic start, rack activated switch starts conveyor and pumps
- Automatic shut down stops operation during idle periods
- 2 HP wash and rinse motor each recirculating 225 gpm
- Single point drain connection
- 2 large inspection doors
- Center-fed wash and rinse manifolds
- Stainless steel front enclosure panel protects motors and controls from moisture
- Door safety switches prevents operation if door is open
- Stainless steel drain valves and poppets, foot activated
- Kit 55, includes prv, shock arrestor and pressure gauge in final rinse line
- Bell-type stainless steel skimmer acts as overflow and removes fats and oils from the wash tank

### **OPTIONS & ACCESSORIES**

- O Right to Left / Left to Right Operation
- Vent Cowls
- O Stainless 15/30KW Booster Heater
- Steam Booster
- Circuit Breakers
- Optional Cabinet-Style Doors
- Table Limit Switch
- Drain Water Tempering Kit
- Cold Water Aquastat
- Correctional Package
- Corner Loading Conveyor
- Voltage

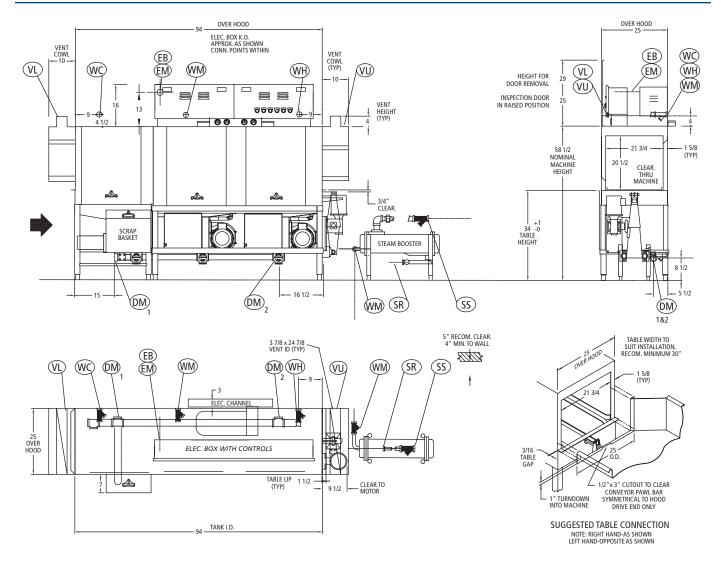
208V 220V 480V 60cy 3ph

International options available, consult factory

ST50414 (07/19) Page 1 of 6

### **RACK CONVEYOR SERIES**





	ELECTRIC TANK HEAT			
PTS.	SIZE	DESCRIPTION		
DM	2" NPT (F) DRAIN	MACHINE WASTE:		
WC	3/4" NPT (F)	WATER SUPPLY: COLD AS AVAILABLE		
WM	3/4" NPT (F)	WATER SUPPLY: 140° MIN. TANK FILL		
WH	3/4" NPT (F)	WATER SUPPLY: 121 GALS./HR. @ 20 PSI WITHOUT BOOSTER 180°F. MIN WITH 15KW BOOSTER 140°F. MIN WITH 30KW BOOSTER 110°F. MIN		
EM	ELECTRICAL REQ. ONE (1) FEEDER SIZED FOR: 30KW BOOSTER	ONE (1) FEEDER SIZED FOR  1. SCRAPPER PUMP MOTOR 1 HP 1. WASH PUMP MOTOR 2 HP 2. RINSE PUMP MOTOR 2 HP 3. CONVEYOR MOTOR 1/4 HP 4. WASH TANK HEAT 15 KW 5. RINSE TANK HEAT 15 KW		
VL	NOTED	VENT, LOAD END: RECOM. MIN. DRAW = 200 CFM		
VU	NOTED	VENT, UNLOAD END: RECOM. MIN. DRAW = 400 CFM		

		_		
NOTE:	WC APPLIES	ONLY IF COLD	WATER AOUASTAT	OR DWT IS SPECIFIED

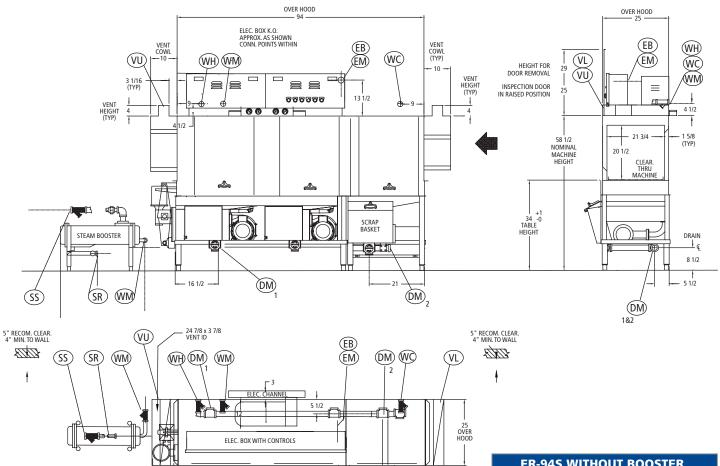
	STEAM TANK HEAT			
PTS.	SIZE	DESCRIPTION		
DM	2" NPT (F) DRAIN	DRAIN, MACHINE WASTE: LEAVE UNUSED PORTS PLUGGED		
WC	3/4" NPT (F)	WATER SUPPLY: COLD AS AVAILABLE		
WM	3/4" NPT (F)	WATER SUPPLY: 140° MIN. TANK FILL		
WH	3/4" NPT (F)	WATER SUPPLY: 121 GALS./HR. @ 20 PSI WITHOUT BOOSTER 180°F. MIN WITH SWB150 BOOSTER 120°F. MIN		
SS	1" NPT (F)	STEAM SUPPLY: 15-40 PSI CONSUMPTION @ 20 PSI TANK HEAT: 140 LBS./HR.		
SR	3/4" NPT (F)	STEAM RETURN:		
EM	ELECTRICAL REQ.	ONE (1) FEEDER SIZED FOR:  1. SCRAPPER PUMP MOTOR 1 HP 2. WASH PUMP MOTOR 2 HP 3. RINSE PUMP MOTOR 2 HP 4. CONVEYOR MOTOR 1/4 HP		
VL	NOTED	VENT, LOAD END: RECOM. MIN. DRAW = 200 CFM		
VU	NOTED	VENT, UNLOAD END: RECOM. MIN. DRAW = 400 CFM		

**ER-94S L-R** 

Page 2 of 6 ST50414 (07/19)



### **RACK CONVEYOR SERIES**



▲

94 TANK I.D.

ER-94S WITHOUT BOOSTER					
VOLTAGE	RATED AMPS	MAX PROTECTIVE DEVICE			
ELECTRIC 1	ELECTRIC TANK HEAT, TOTAL LOAD				
208/60/3	102.2	120			
240/60/3	94.5	110			
480/60/3	45.2	55			
STEAM TANK HEAT, TOTAL LOAD					
208/60/3	18.2	35			
240/60/3	17.1	35			
480/60/3	9.2	20			

ADDITIONAL CIRCUIT FOR OPTIONAL BOOSTER			
ELECTRIC BOOSTER HEAT 15 KW			
VOLTAGE RATED AMPS		MAX PROTECTIVE DEVICE	
208/60/3	45.0	60	
240/60/3	40.1	50	
480/60/3	20.0	25	

- 1 1/2 TABLE LIP

CLEAR TO MOTOR

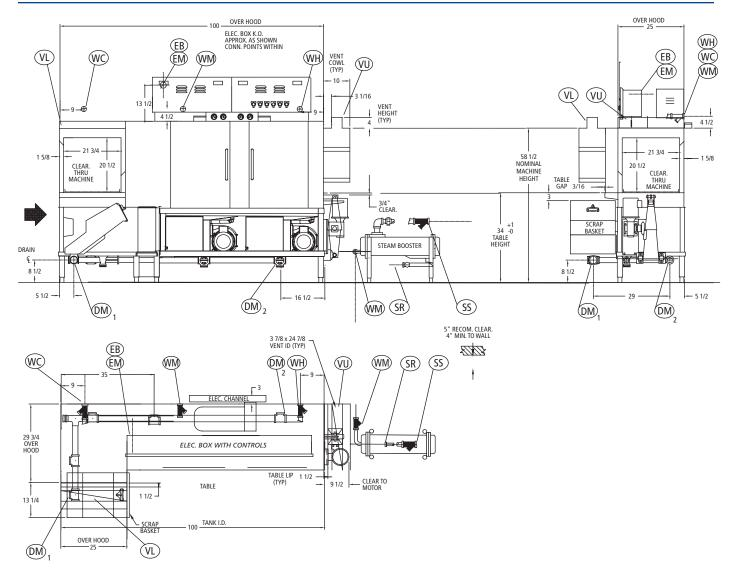
ADDITIONAL CIRCUIT FOR OPTIONAL BOOSTER			
ELECTRIC BOOSTER HEAT 30 KW			
VOLTAGE RATED AMPS MAX PROTECTIVE DEVICE			
208/60/3	84.0	90	
240/60/3	80.1	90	
480/60/3	40.0	50	

**ER-94S R-L** 

ST50414 (07/19) Page 3 of 6

### **RACK CONVEYOR SERIES**





ELECTRIC TANK HEAT			
PTS.	SIZE	DESCRIPTION	
DM	2" NPT (F) DRAIN	MACHINE WASTE:	
WC	3/4" NPT (F)	WATER SUPPLY: COLD AS AVAILABLE	
WM	3/4" NPT (F)	WATER SUPPLY: 140° MIN. TANK FILL	
WH	3/4" NPT (F)	WATER SUPPLY: 121 GALS./HR. @ 20 PSI WITHOUT BOOSTER 180°F. MIN WITH 15KW BOOSTER 140°F. MIN WITH 30KW BOOSTER 110°F. MIN	
EM	ELECTRICAL REQ. ONE (1) FEEDER SIZED FOR: 30KW BOOSTER	ONE (1) FEEDER SIZED FOR  1. SCRAPPER PUMP MOTOR 1 HP 1. WASH PUMP MOTOR 2 HP 2. RINSE PUMP MOTOR 2 HP 3. CONVEYOR MOTOR 1/4 HP 4. WASH TANK HEAT 15 KW 5. RINSE TANK HEAT 15 KW	
VL	NOTED	VENT, LOAD END: RECOM. MIN. DRAW = 200 CFM	
VU	NOTED	VENT, UNLOAD END: RECOM. MIN. DRAW = 400 CFM	

NOTE: WC APPLIES ONLY IF COLD WATER AQUASTAT OR DWT IS SPECIFIED

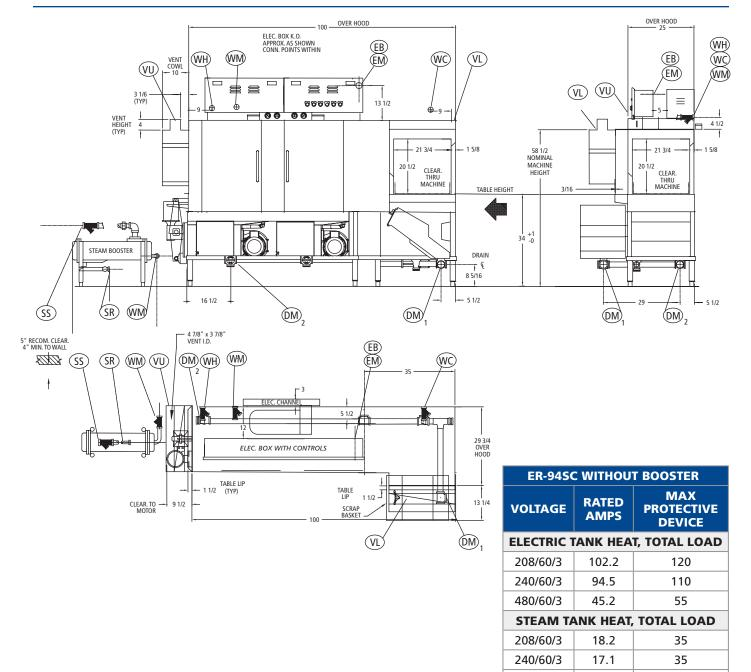
STEAM TANK HEAT				
PTS.	S. SIZE DESCRIPTION			
DM	2" NPT (F) DRAIN	DRAIN, MACHINE WASTE: LEAVE UNUSED PORTS PLUGGED		
WC	3/4" NPT (F)	WATER SUPPLY: COLD AS AVAILABLE		
WM	3/4" NPT (F)	WATER SUPPLY: 140° MIN. TANK FILL		
WH	3/4" NPT (F)	WATER SUPPLY: 121 GALS./HR. @ 20 PSI WITHOUT BOOSTER 180°F. MIN WITH SWB150 BOOSTER 120°F. MIN		
SS	1" NPT (F)	STEAM SUPPLY: 15-40 PSI CONSUMPTION @ 20 PSI TANK HEAT: 140 LBS./HR.		
SR	3/4" NPT (F)	STEAM RETURN:		
EM	ELECTRICAL REQ.	ONE (1) FEEDER SIZED FOR:  1. SCRAPPER PUMP MOTOR 1 HP 2. WASH PUMP MOTOR 2 HP 3. RINSE PUMP MOTOR 2 HP 4. CONVEYOR MOTOR 1/4 HP		
VL	NOTED	VENT, LOAD END: RECOM. MIN. DRAW = 200 CFM		
VU	NOTED	VENT, UNLOAD END: RECOM. MIN. DRAW = 400 CFM		

ER-94SC L-R

Page 4 of 6 ST50414 (07/19)



### **RACK CONVEYOR SERIES**



ADDITIONAL CIRCUIT FOR OPTIONAL BOOSTER				
EL	ELECTRIC BOOSTER HEAT 15 KW			
VOLTAGE RATED AMPS MAX PROTECTIVE DEVICE				
208/60/3	45.0	60		
240/60/3	40.1	50		
480/60/3	20.0	25		

ADDITIONAL CIRCUIT FOR OPTIONAL BOOSTER			
ELECTRIC BOOSTER HEAT 30 KW			
VOLTAGE RATED AMPS MAX PROTECTIVE DEVICE			
208/60/3	84.0	90	
240/60/3	80.1	90	
480/60/3	40.0	50	

9.2

20

480/60/3

#### ER-94SC R-L

ST50414 (07/19) Page 5 of 6

### **RACK CONVEYOR SERIES**



#### STANDARD FEATURES

**Design:** Three tank 20" Rack Conveyor with a power scrapper, power wash, power rinse and a sanitizing final rinse. Flexible strip curtains at each end separate the washing, rinsing and final rinse. Three large inspection doors allow easy access to interior of machine. Corner loading option utilizes tight spaces with out sacrificing high volume washing.

**Construction:** Tank and hood are formed from 300 series No. 4 mill finish stainless steel, fully welded with a minimum of bolt together construction. Frame is heavy-duty stainless steel flat stock construction conforming to National Sanitation Foundation (NSF) Standard No. 3. The machine is supported by enclosed stainless steel feet. All internal piping, fittings, risers and manifolds are stainless steel.

**Power Scrapper:** The STERO engineered scrapping pattern utilizes fixed upper and lower stainless manifolds, fitted with large stricture free jets which effectively strip the food soil from all types of ware as it passes through the spray pattern. The food soil drops onto flat perforated stainless steel screens that cover the tank. The screens are held in an inclined position which coupled with the pump action, automatically moves the food soil to a scrap catchment mounted outside the tank.

**Power Wash:** STERO's unique stainless steel manifolds are center-fed, fitted with stricture free jets with directional vanes and can be easily removed without tools. Center fed manifolds distribute an even flow of wash water over the entire perimeter of the rack, ensuring consistent results. The ER-94S distributes 225 GPM of detergent water pumped over the ware by a 2 HP motor and pump assembly.

**Power Rinse:** Center-fed manifolds fitted with stricture free jets with directional vanes and can be easily removed without tools. An even distribution of rinse water fully covers the rack, ensuring consistent results. The ER-94S distributes 225 gpm of rinse water pumped over the ware by a 2 HP motor and pump assembly.

**Final Rinse:** Stainless rinse arms mounted above and below are fitted with directional fanjets, which create a full coverage spray pattern for maximum rinsing and sanitation. The rack activates STERO's final rinse switch and hot water solenoid valve with stainless steel seat. A vacuum breaker mounted downstream from the solenoid and 6" above the upper rinse complete STERO's rinse system.

**Conveyor:** A center-drive stainless steel pawl bar with stainless steel pawls conveys the racks through the spray pattern and out onto the clean dish table. The conveyor is powered by an integral ¼ HP motor and speed reducing drive which has a built-in release to prevent damage to racks or machine in the event of a rack jam.

**Optional Integrated Stainless Steel Booster Heater:** 30KW booster that is field convertible to 15KW is integrated onto the STERO ER-94S/SC saving on installation and floor space.

**Standard Electrical Features:** All motors on STERO conveyor machines are factory wired in waterproof conduit and fittings to a common connection point. The motors are protected by thermal-overloads with manual reset buttons. The magnetic motor starters, start-stop switches, and electric tank heating element contactors (when specified) are mounted in a stainless steel control box for one point connection.

**Door Safety Switch:** Prevents the machine from operating if the door is open. The machine will automatically shut-off if the door is opened while the washer is running.

**Pumps & Motors:** 2 HP, 1750 rpm, 225 GPM, heavy duty with sealed bearings and overload protection. The pumps have easily removable inspection plates—front and end—and are self draining. Stainless steel perforated strainer pans cover the tank.

#### TANK HEATING OPTIONS

**Electric:** Stainless steel elements totaling 30 KW are mounted in the power wash (15 KW) and power rinse (15 KW) tanks. The units are thermostatically controlled and have STERO's low water protection system. The elements, thermostat, LWP and contactor are all inter-wired to the control panel.

**Steam Injectors:** Two stainless steel injectors with silencers are mounted in the tank. A thermostat controls a special solenoid valve, and maintains the correct temperature.

**Steam Coils:** STERO designed and built stainless steel steam coils are mounted in the tank. Steam coils allow condensed steam to be returned to the steam generator, a decided advantage when there is a question of steam purity. A thermostat controls a special steam solenoid valve and maintains the correct temperature. A steam trap is mounted on the steam return line.

In line with its policy to continually improve its products, Stero reserves the right to change materials and specifications without notice.